Research article

UDC 519.6 PACS 07.05.Tp DOI: 10.22363/2658-4670-2020-28-1-62-76

# Calculation of the normal modes of closed waveguides

# Mikhail D. Malykh<sup>1</sup>, Dmitriy V. Divakov<sup>1</sup>, Alexandre A. Egorov<sup>2</sup>, Yaroslav Yu. Kuziv<sup>1</sup>

 <sup>1</sup> Department of Applied Probability and Informatics Peoples' Friendship University of Russia (RUDN University)
 6, Miklukho-Maklaya St., Moscow 117198, Russian Federation
 <sup>2</sup> A. M. Prokhorov General Physics Institute Russian Academy of Sciences 38, Vavilov St., Moscow 119991, Russian Federation

(received: March 27, 2020; accepted: April 10, 2020)

The aim of the work is the development of numerical methods for solving waveguiding problems of the theory of waveguides, as well as their implementation in the form of software packages focused on a wide range of practical problems from the classical issues of microwave transmission to the design of optical waveguides and sensors. At the same time, we strive for ease of implementation of the developed methods in computer algebra systems (Maple, Sage) or in software oriented to the finite element method (FreeFem++). The work uses the representation of electromagnetic fields in a waveguide using four potentials. These potentials do not reduce the number of sought functions, but even in the case when the dielectric permittivity and magnetic permeability are described by discontinuous functions, they turn out to be quite smooth functions. A simple check of the operability of programs by calculating the normal modes of a hollow waveguide is made. It is shown that the relative error in the calculation of the first 10 normal modes does not exceed 4%. These results indicate the efficiency of the method proposed in this article.

**Key words and phrases:** integrated optics, closed waveguide, computer simulation, finite element method, four potential method

## 1. Introduction

The simplest way to model the phenomena of classical electrodynamics is to use the Maxwell equations describing the electromagnetic field and their subsequent discretization by the finite difference method. The development of computer technology currently allows using the finite difference method directly to discretize the Maxwell equations and conduct numerical studies of applied electrodynamics problems considered in limited domains of space, for example, in a resonator, prism, diffraction grating etc. One of the most widely used methods of this kind is the finite-difference time-domain (FDTD)

© Malykh M. D., Divakov D. V., Egorov A. A., Kuziv Y. Y., 2020



method, described in detail in a number of textbooks on modern computational electrodynamics [1]. A specific feature of waveguide problems, e.g., the problem of waveguide diffraction, consists in the fact that the electromagnetic fields is to be calculated at a considerable distance from the studied object that scatters the electromagnetic field, which leads to the need for huge amounts of computation in the framework of the FDTD method and its modifications. It should also be added that this method introduces "numerical dispersion", which leads to errors in determining the phase velocity, and "numerical anisotropy", in which the wave numbers of waves propagating in different directions in an isotropic medium differ [2], [3].

The study of waveguide problems in the full electromagnetic formulation was initiated by the works of A. N. Tikhonov, A. A. Samarsky, P. E. Krasnushkin, and A. G. Sveshnikov, carried out in the second half of the last century. A. N. Tikhonov and A. A. Samarsky investigated the propagation of electromagnetic waves along a cylinder with a constant simply connected cross section, having perfectly conducting walls and filled with a homogeneous substance. In this work, several fundamental theorems were proved that characterize an arbitrary electromagnetic field in such a waveguide, e.g., the theorem on the field decomposition into transverse electric and transverse magnetic (TE and TM) fields and the theorem on the decomposition of a field into normal modes. These results allowed P.E. Krasnushkin to introduce the concept of a normal waveguide wave or mode, and A. G. Sveshnikov [4], [5] to introduce partial conditions of radiation and strictly mathematically pose the problem of diffraction and normal waves in a waveguide.

It should be noted that setting perfect conduction boundary conditions does not limit the scope of the developed methods to the research and design of microwave transmission channels only, since the closed waveguide model is also used to simulate open waveguide systems [6], [7]. When modeling the propagation of guided modes along an open waveguide in the optical range, it is natural to assume that the field at a distance of several wavelengths from the boundary of such a waveguide is zero. Therefore, by placing an open waveguide in a box with perfectly conducting walls, we obtain an approximate model of an open waveguide, as A.G. Sveshnikov first pointed out. The model "open optical waveguide in a box" is a correct mathematical model describing the propagation of waveguide modes, and at the moment it is a correct model describing waveguide diffraction in open optical systems [7]. The limits of applicability of this model can be described quantitatively by comparing the results obtained with different distances of the box walls from the boundary of the waveguide. An obvious drawback of the "waveguide in a box" model is the overestimation of energy flow channeled in the direction of the waveguide axis. This is not essential for modeling the propagation of guided modes, but it is important, e.g., for problems of energy flowing out of such a waveguide through an open end.

The main difficulty in the development of the theory of waveguides was the spectral problem for waveguides filled with optically inhomogeneous matter. As far back as the middle of the last century, waveguides with cores became actively used in practice, i.e., cylinders, the filling of which varies across the section and remains constant along the axis. Below we will call this structure a regular waveguide filled with optically inhomogeneous material. Modern technologies in the field of creating new materials and metamaterials are able to give waveguides with almost any distribution of dielectric constant into

the hands of practitioners. Moreover, they are increasingly trying to use fractal inserts [8], which means that the scalar model, with its assumption that the dielectric constant changes are small and slow, is becoming less and less adequate. The same conclusion can be made with respect to the study of multicore waveguides, the study of which is focused on providing 5G networks [9]–[11].

The method, which goes back to the works of A.N. Tikhonov and A.A. Samarsky, was based on the possibility of introducing two potentials for a hollow waveguide, which are now interpreted as the electric and magnetic Borgnis functions. This circumstance fundamentally distinguishes the computational complexity of the spectral problems for hollow waveguides and for waveguides filled with optically inhomogeneous matter. In the first case, the problems are scalar and well-developed methods are applicable to them, which are equally suitable for problems of acoustics and quantum mechanics. In the case of a waveguide filled with an inhomogeneous optical medium, one has to solve the problem numerically in full vector formulation. A generalization of the classical problems of the mathematical theory of waveguides, particularly, the spectral and diffraction problems, to the case of waveguides with variable permittivity is much more complicated and still not fully explored.

Turning to a discussion of the results obtained in studying the spectral characteristics of waveguides filled with inhomogeneous matter, we agree to work in a Cartesian coordinate system whose axis Oz coincides with the axis of the waveguide. The problem of finding the normal modes of a regular waveguide filled with optically inhomogeneous matter is as follows. Given are:

- the waveguide cross section S,
- the distribution of  $\varepsilon$  and  $\mu$  over the cross section S; here and below we assume these functions to take only positive values,
- the frequency  $\omega$ , and therefore, the wave number  $k = \omega/c$ .

It is required to find all values of the parameter  $\beta \in \mathbb{C}$ , for which the Maxwell equations have a nontrivial solution of the form

$$\frac{\vec{E}(x,y)e^{ik\beta z - i\omega t}}{\vec{H}(x,y)e^{ik\beta z - i\omega t}},$$
(1)

satisfying the conditions of ideal conductivity of the waveguide walls and the joining conditions at the discontinuities of the permittivity and permeability. The parameter  $\beta$  is called the phase constant. Traditionally, this problem is formulated as an eigenvalue problem with respect to three field components. The choice of these three components from the set of six components of the vectors  $\vec{E}$  and  $\vec{H}$  can be different, which leads to different formulations of the problem. A. N. Bogolyubov and T. V. Edakina [6] and Frank Schmidt [12], [13] used the components of the vector  $\vec{H}$ , E. Lezar and D. Davidson [14] working in the framework of the FEniCS Project used the components of the vector  $\vec{E}$ , A. L. Delitsyn [15]–[17] used the components  $H_x, H_y, E_z$ . Normal modes of an axially symmetric waveguide with a dielectric core were considered by N.A. Novoselova, S. B. Raevsky and A. A. Titarenko [18], as well as by A. L. Delitsyn and S. I. Kruglov.

First, for any of the above approaches, we obtain spectral problems for nonself-adjoint operators in function spaces, which are constructed by analogy with Sobolev spaces, but are much less studied. This greatly complicates the proof of the theorem on the expansion of a monochromatic wave in a waveguide in normal modes, without which it is impossible to proceed to setting the partial radiation conditions in the waveguide diffraction problem [15], [19], [20]. For a hollow waveguide, this theorem was proved by A. N. Tikhonov and A. A. Samarsky as a consequence of Steklov's theorem, while in the case of a waveguide filled with inhomogeneous medium, one has to use the general Keldysh theorem on the completeness of the system of eigenvectors and adjoined vectors [16], [17], [21]–[23]. At present, the completeness of the system of principal vectors of a waveguide has been proved, however, the question about the possibility to use this system as a basis has already been answered in the affirmative sense only for the case of a circular waveguide, the filling of which depends only on the radius [24], [25].

Numerous questions about the distribution of eigenvalues, the conditions for the existence of multiple eigenvalues have remained unexplored due to the difficulty of the spectral theory for non-self-adjoint operators. Are there cases in which the phase constant  $\beta$  of normal modes has both the real and imaginary parts? Are there cases in which adjoined normal modes arise? What is their physical meaning? Numerical experiments do not give an unambiguous answer to these questions. For example, in our experiments performed using the software package presented at the annual Saratov Fall Meeting International Conference in 2017, higher modes appeared to possess complex phase constants. However, numerical methods always calculate higher modes worse than the lower ones, so in those experiments it was not clear whether we discovered a new physical effect, or encountered a computational artifact.

Second, the spectral problem has a zero eigenvalue of infinite multiplicity, because of which, when solving the eigenvalue problem numerically, fictitious ("ghost") modes arise [6], [26]. At the end of their review of the current advances in solving the spectral problem of the waveguide theory, A. N. Bogolyubov and T. V. Edakina [6] wrote:

"... The appearance of false modes is perhaps the most difficult issue in solving waveguide problems using finite elements or finite differences in a variational formulation, and, in our opinion, researchers will turn to it more than once in search of the simplest and most economical ways to identify the waves actually propagating in the waveguide."

Currently, there are two ways to deal with ghosts: the use of penalties [6] or the use of mixed finite elements [14], [27]. The main drawback of the penalty method is that although an increase in the parameter characterizing the size of the penalty leads to a decrease in the number of fictitious solutions, the accuracy of calculating the characteristics of true modes decreases.

Therefore, since the mid-1990s, the mixed finite element method has been regarded as the only reliable means of combating ghosts [26]. Test examples showed the reliability of this technique, however, in our opinion, the issues of its substantiation as applied to waveguide problems were not given due attention. It should be noted that this issue closely relates to the use of FEM, and not, e.g., the incomplete Galerkin method.

Third, the conditions on the walls of the waveguide  $\vec{E} \times \vec{n} = \vec{0}$ ,  $\vec{H} \cdot \vec{n} = 0$  are not classical, and FEA Softwares have no built-in elements for such conditions.

It is not clear how precisely these conditions are approximated in published papers. In papers on optical waveguides [6], [12], [13] the authors assume that the field is zero on the walls. From a physical point of view, this assumption is very reasonable, but unfortunately it leads to a conflict with Müller's theorem on a field equal to zero on an element of an analytic surface [28]. This conflict is removed further, at the stage of introducing penalties, and therefore, the result is a correct mathematical problem.

Fourth, in the examples most interesting for applications, the dielectric constant has discontinuities at the interface of different media filling the waveguide. At these interfaces, the electromagnetic fields suffer discontinuities, because of which a necessity arises to approximate discontinuous functions using the FEM. The results of numerical experiments convincingly support the legitimacy of this operation; however, for this situation, theoretically, the effect of discontinuities on convergence has not been studied. The study of this issue is substantially complicated by the fact that the approximation is carried out in non-standard, poorly studied functional spaces. For example, in the works of A.L. Delitsyn mentioned above, embedding theorems were proved, which for Sobolev spaces were established as early as at the beginning of the last century.

Finally, the achieved accuracy of the calculations is not high. E. Lezar and D. Davidson compared their results with the results obtained earlier by Jin [29] in the same way for the same waveguide, namely, the rectangular half-filled waveguide. Only the first branch of the dispersion curve coincided with graphic precision, while the Jin's next three branches merged into two.

In our works [30], [31], a previously unknown representation of electromagnetic fields in a waveguide using four potentials was proposed.

These potentials do not reduce the number of functions to be determined, i.e., they do not "integrate" Maxwell equations. But even in the case when the permittivity and permeability are described by discontinuous functions, they turn out to be quite smooth functions. The Maple system has developed a symbolic-numerical method for finding normal modes based on a combination of this representation of the field and the incomplete Galerkin method [30], [32], [33]. Comparison of the calculation results with the results obtained using the mixed finite element method was significantly complicated by the lack of a public version of the finite element implementation. The program, written by Lazar and Davidson [14] as part of the FEniCS Project, was only partially published by the authors and has not been updated since 2012, in particular, important changes in the syntax of the project were not taken into account. Y. Yu. Kuziv resumed this program and performed the necessary calculations for comparison, which will be presented in this article.

The ultimate goal of our research is to create numerical methods for solving the major problems of the theory of waveguides and to implement them as software packages focused on a wide range of practical problems, from classical issues of microwave transmission to the design of optical waveguides and sensors. At the same time, we strive for ease of implementation of the developed methods in computer algebra systems (Maple, Sage) or in software oriented at the finite element method (FreeFem ++).

We will not describe finite element methods for solving the spectral problem, since they are described in detail in [14]. As to our method, we intend to dwell on it in more detail.

## 2. Method of four potentials

Let S be a singly connected waveguide cross section, Z be a segment of the waveguide axis, T be the considered time interval, and  $\epsilon$ ,  $\mu$  — piecewise continuous functions on S, taking only positive values. The electromagnetic field in the closed waveguide  $S \times Z \times T$  with the filling  $\epsilon, \mu$  will be understood as vector fields  $\vec{E}, \vec{H}$ , whose components are defined on

$$(S - \Gamma) \times Z \times T, \tag{2}$$

under the condition that the sections of  $\vec{E}$ ,  $\vec{H}$  and their partial derivatives in  $z \neq t$  on S for any z and t are piecewise smooth functions that satisfy

1) the Maxwell equations

$$\begin{aligned} \operatorname{rot} \vec{E} &= -\partial_t \mu \vec{H}, \\ \operatorname{rot} \vec{H} &= +\partial_t \epsilon \vec{E}, \\ \operatorname{div} \epsilon \vec{E} &= 0, \\ \operatorname{div} \mu \vec{H} &= 0, \end{aligned} \tag{3}$$

inside the waveguide  $S \times Z \times T$ ,

2) the conditions of perfect conductivity of the waveguide walls

$$\begin{aligned} \vec{E} \times \vec{n} &= 0, \\ \vec{H} \cdot \vec{n} &= 0 \end{aligned} \tag{4}$$

at regular points of the boundary  $\partial S \times Z \times T$ ,

3) the joining conditions

$$\begin{cases} [\vec{E} \times \vec{n}] = \vec{0}, & [\epsilon \vec{E} \cdot \vec{n}] = 0, \\ [\vec{H} \times \vec{n}] = \vec{0}, & [\mu \vec{H} \cdot \vec{n}] = 0 \end{cases}$$
(5)

at regular points of the boundary where the filling has a discontinuity  $\Gamma \times Z \times T$ .

In practice, it is important to find at least approximately such a field that satisfies some additional conditions. For example, the spectral problem of the theory of waveguides formulated above consists in finding fields that have all 3 of these properties, and in addition to them having the form (1). In this paper, we focus on the calculation of such fields, leaving aside the theoretical questions of their existence.

Assume for brevity that

$$\begin{split} \dot{A_{\perp}} &= (A_x,A_y,0)^T, \\ \nabla &= (\partial_x,\partial_y,0)^T, \end{split}$$

and

$$\nabla' = (-\partial_y, \partial_x, 0)^T$$

According to theorem 2 in [31], the transverse components of such field can be always presented in terms of four scalar potentials in the following form

$$\begin{split} \vec{E}_{\perp} &= \nabla u_e + \frac{1}{\epsilon} \nabla' v_e, \\ \vec{H}_{\perp} &= \nabla v_h + \frac{1}{\mu} \nabla' u_h. \end{split} \tag{6}$$

In this case the potentials  $u_e \bowtie u_h$  are solutions of the Dirichlet problems

$$\begin{cases} \Delta_{\epsilon} u_e = -\epsilon \partial_z E_z, \\ u_e|_{\partial S} = 0, \end{cases}$$
(7)

and

$$\begin{cases} \Delta_{\frac{1}{\mu}} u_h = +\epsilon \partial_t E_z, \\ u_h|_{\partial S} = 0, \end{cases}$$
(8)

while the potentials  $v_e \amalg v_h$  are solutions of the Neumann problems

$$\begin{cases} \Delta_{\frac{1}{\epsilon}} v_e = -\mu \partial_t H_z, \\ \frac{\partial v_e}{\partial n} \Big|_{\partial S} = 0, \end{cases}$$
<sup>(9)</sup>

and

$$\begin{cases} \Delta_{\mu} v_{h} = -\mu \partial_{z} H_{z}, \\ \frac{\partial v_{h}}{\partial n} \Big|_{\partial S} = 0. \end{cases}$$
(10)

Here and below for the Laplace operator  $\operatorname{div}(k\nabla u)$  we use the notation  $\Delta_k u$ . The existence of at least generalised solutions of the Dirichlet problems is apparent, for the Neumann problems we have checked the fulfilment of the conditions for the existence of a solution [31]. For simplicity, let us assume that these solutions are classical, which can be proved under certain additional assumptions of the smoothness of boundary S and the considered fields based on the Weyl lemma [34].

**Remark 1.** In a hollow waveguide the potentials  $u_e, u_h$ , as well as  $v_e, v_h$  are linearly expressed via the Borgnis functions, so that this representation can be considered as the development of Borgnis' ideas.

It should be emphasized that, due to condition 2, the components of electromagnetic fields suffer discontinuities at the interfaces, and the factors in the formulas (6) are specially selected in [31] so that the potentials are smooth functions. In fact, Eq. (6) allows passing from discontinuous variables to smooth ones. This is very convenient from the point of view of the further application of numerical methods, since not all approximation methods are applicable to discontinuous functions, and if applicable, the convergence in the discontinuous case is noticeably worse.

**Remark 2.** Note that any field of the form (6) satisfies theorem 1 of [31] at the interface between media, therefore, the appropriate conditions are automatically fulfilled below.

The method of four potentials consists of a transition from field components to four potentials. Let us apply it to the spectral problem.

# 3. Numerical example: normal modes of a hollow waveguide

The simplest test of the operability of programs for calculating normal modes is to calculate the normal modes of a hollow waveguide, studied analytically.

Consider a hollow waveguide with the side of a square cross section  $l = 3.5 \cdot 10^{-6}$  [m] without filling, i.e.,  $\epsilon = \mu = 1$ . The normal modes, i.e., the solutions of the Maxwell equations, have the form  $e^{i\gamma z - i\omega t}$ . For brevity let us denote  $k = 2\pi\nu/c$  and  $\beta = \gamma/k$ , we will carry out a numerical calculation for  $\nu = 10^{14}$  [Hz]. In a hollow waveguide  $\gamma^2 = k^2 - \lambda$ , where  $\lambda$  is an eigenvalue of Dirichlet or Neumann problem on the section. For the Dirichlet problem

$$\lambda = \frac{\pi^2}{l^2} (n^2 + m^2), \quad n, m = 1, 2, \dots;$$
(11)

for the Neumann problem

$$\lambda = \frac{\pi^2}{l^2} (n^2 + m^2), \quad n, m = 0, 1, 2, \dots;$$
 (12)

the zero eigenvalue corresponding to constant eigenfunction and zero field; it should be removed from the list of normal modes.

For comparison, the relative error is presented

$$\delta_j = \left| \frac{\hat{\beta}_j - \beta_j}{\beta_j} \right|,\tag{13}$$

for the calculation of the first 10 modes. Here  $\beta_j$  is the phase retardation coefficient calculated using an analytical formula, and  $\hat{\beta}_j$  is the same quantity found numerically.

Figure 1 presents the errors of mode calculation using finite elements – FEM – with 8 points along each side of the square. The error, as expected, grows with the mode number j. For the first two phase retardation coefficients relative error is less than  $10^{-6}$ , for the next four coefficients the relative error is less than  $10^{-4}$  and for the last four calculated phase retardation coefficients the relative error is less than  $4 \times 10^{-3}$ . The error growth is non-monotonic as follows from the Figure 1.

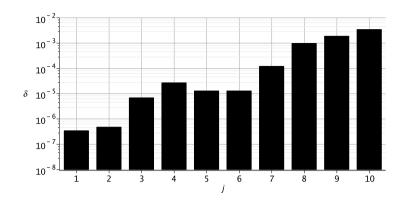


Figure 1. Relative error in the calculation of the first 10 normal modes: a comparison of finite element method (FEM) and analytical solution

Figure 2 presents the errors of mode calculation using four potential method and incomplete Galerkin method (IGM). The sum, which represent the approximate solution in IGM, consists of 1022 terms. The error growth is non-monotonic with the mode number j, the relative error is less than  $1.1 \times 10^{-5}$  for the first ten calculated phase retardation coefficients.

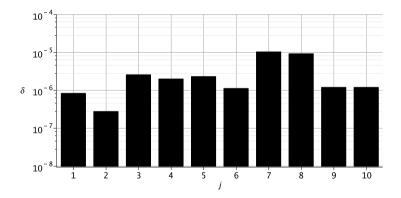


Figure 2. Relative error in the calculation of the first 10 normal modes: a comparison of incomplete Galerkin method (IGM) and analytical solution

The performed numerical experiments show that both methods of calculating normal modes with such a choice of parameters yield reasonable results.

## 4. Filled waveguide

Now let us consider a square waveguide ( $\epsilon_1 = 1, \mu_1 = 1$ ) of width  $l = 3.5 \cdot 10^{-6}$  [m] with four square cores of width  $d = 10^{-6}$  [m] with  $\epsilon_2 = 2, \mu_2 = 1$  inside, as shown in Figure 3.

The phase retardation coefficients for such a structure cannot be calculated analytically, so we can only compare the phase retardation coefficients calculated numerically using FEM and IGM. For comparison, a relative error  $\Delta_i$  is presented in Figure 4, where  $\Delta_i$  is defined as presented below

$$\Delta_j = \left| \frac{\beta_j^{FEM} - \beta_j^{IGM}}{\beta_j^{IGM}} \right| \tag{14}$$

in the calculation of the first 10 modes using these methods. Here  $\beta_j^{FEM}$  is the phase retardation coefficient calculated by FEM, and  $\beta_j^{IGM}$  is the same quantity calculated by IGM. The relative error grows with increasing mode number j and does not exceed the value  $4 \times 10^{-2}$  (see Figure 4).

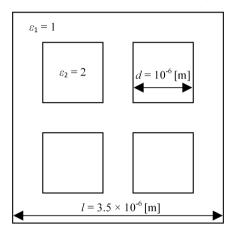


Figure 3. Cross section of a waveguide with 4 cores

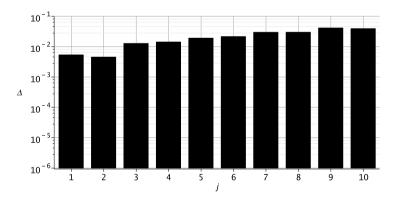


Figure 4. Relative error of calculating the first 10 normal modes: a comparison of the results obtained by FEM and IGM

## 5. Conclusion

The results obtained demonstrate the coincidence of the numerical results obtained by two different approaches. The first approach is based on the use of the FEniCS Project libraries and on the use of FEM for an approximate solution of the problem of finding normal modes [14]. The second approach is based on the application of the recently proposed four potential method [30]. Numerical calculation is performed using the incomplete Galerkin method [33].

Both methods are tested on a waveguide structure corresponding to a hollow waveguide, for which phase retardation coefficients are analytically known. The accuracy obtained by both methods is not high, but sufficient for technical calculations. Using an example of a four-core waveguide, for which the phase retardation coefficients are not analytically known, both methods also give quite similar results, differing by less than 4%.

## Acknowledgement

The work is funded by RFBR according to the research projects Nos. 18-07-00567, 18-51-18005 and 19-01-00645.

## References

- [1] A. Taflove and S. C. Hagness, *Computational electrodynamics: the finite difference time domain method*, 2nd ed. London: Artech House, 2000.
- [2] A. A. Egorov and A. V. Stavtsev, "Specifics of the development of algorithms and programs for computing the main characteristics of integrated-optical waveguides [Osobennosti razrabotki algoritmov i programm dlya rascheta osnovnykh kharakteristik neregulyarnykh integral'no-opticheskikh volnovodov]," Vychisl. Metody Programm., vol. 11, no. 2, pp. 184–192, 2010, in Russian.
- [3] A. A. Egorov, "Theoretical, experimental and numerical methods for investigating the characteristics of laser radiation scattered in the integrated-optical waveguide with three-dimensional irregularities," *Quantum Electronics*, vol. 41, no. 7, pp. 644–649, 2011. DOI: 10.1070/QE2011v041n07ABEH014560.
- [4] A. G. Sveshnikov, "On the proof of a method of calculation for irregular waveguides," USSR Computational Mathematics and Mathematical Physics, vol. 3, no. 1, pp. 219–232, 1963. DOI: 10.1016/0041-5553(63) 90132-0.
- [5] A. G. Sveshnikov, "A substantiation of a method for computing the propagation of electromagnetic oscillations in irregular waveguides," USSR Computational Mathematics and Mathematical Physics, vol. 3, no. 2, pp. 413–429, 1963. DOI: 10.1016/0041-5553(63)90027-2.
- [6] A. N. Bogolyubov and T. V. Edakina, "Application of variationaldifference methods to dielectric waveguide calculations," *Moscow University Physics Bulletin*, vol. 46, no. 2, p. 7, 1991.

- [7] D. V. Divakov, M. D. Malykh, A. L. Sevastianov, and L. A. Sevastianov, "Simulation of Polarized Light Propagation in the Thin-Film Waveguide Lens [Modelirovaniye rasprostraneniya polyarizovannogo sveta v tonkoplonochnoy volnovodnoy linze]," *RUDN Journal of Mathematics, Information Sciences and Physics*, vol. 25, no. 1, pp. 56–68, 2017, in Russian. DOI: 10.22363/2312-9735-2017-25-1-56-68.
- [8] A. N. Bogolyubov, A. A. Petukhov, and N. E. Shapkina, "Mathematical modeling of waveguides with fractal insets," *Moscow University Physics Bulletin*, vol. 66, no. 2, pp. 122–125, 2011. DOI: 10.3103/ S0027134911020044.
- [9] A. Extance, "Redefining the limits of optical fibre," *Optical connections*, vol. 9, no. Q2, pp. 12–13, 2017.
- [10] V. C. Coffey, "Novel fibers use space to extend capacity limits," *Photonics Spectra*, vol. 4, no. 7, 2013.
- [11] D. V. Divakov, K. P. Lovetskiy, M. D. Malykh, and A. A. Tiutiunnik, "The Application of Helmholtz Decomposition Method to Investigation of Multicore Fibers and Their Application in Next-Generation Communications Systems," in *Communications in Computer and Information Science*, V. Vishnevskiy and D. Kozyrev, Eds., DCCN 2018: Distributed Computer and Communication Networks, vol. 919, Cham: Springer, 2018, pp. 469–480. DOI: 10.1007/978-3-319-99447-5\_40.
- [12] P. Deuflhard, F. Schmidt, T. Friese, and L. Zschiedrich, "Adaptive Multigrid Methods for the Vectorial Maxwell Eigenvalue Problem for Optical Waveguide Design," in *Mathematics – Key Technology for the Future*, W. Jäger and H. J. Krebs, Eds., Berlin–Heidelberg: Springer, 2011, pp. 279–292. DOI: 10.1007/978-3-642-55753-8\_23.
- [13] F. Schmidt, S. Burger, J. Pomplun, and L. Zschiedrich, "Advanced FEM analysis of optical waveguides: algorithms and applications," *Proc. SPIE*, vol. 6896, 2008. DOI: 10.1117/12.765720.
- E. Lezar and D. B. Davidson, "Electromagnetic waveguide analysis," in Automated solution of differential equations by the finite element method, The FEniCS Project, 2011, pp. 629–643. DOI: 10.1007/978-3-642-23099-8\_34.
- [15] A. N. Bogolyubov, A. L. Delitsyn, and A. G. Sveshnikov, "On the problem of excitation of a waveguide filled with an inhomogeneous medium," *Computational Mathematics and Mathematical Physics*, vol. 39, no. 11, pp. 1794–1813, 1999.
- [16] A. L. Delitsyn, "An approach to the completeness of normal waves in a waveguide with magnetodielectric filling," *Differential Equations*, vol. 36, no. 5, pp. 695–700, 2000. DOI: 10.1007/BF02754228.
- [17] A. L. Delitsyn, "On the completeness of the system of eigenvectors of electromagnetic waveguides," *Computational Mathematics and Mathematical Physics*, vol. 51, no. 10, pp. 1771–1776, 2011. DOI: 10.1134/ S0965542511100058.

- [18] N. A. Novoselova, S. B. Raevskiy, and A. A. Titarenko, "Calculation of characteristics of symmetric modes propagating in a circular waveguide with radially-heterogeneous dielectric filling [Raschet kharakteristik rasprostraneniya simmetrichnykh voln kruglogo volnovoda s radial'noneodnorodnym dielektricheskim zapolneniyem]," Bulletin of Novgorod State Technical University n.a. R.E. Alekseev, no. 2(81), pp. 30–38, 2010, in Russian.
- [19] A. L. Delitsyn, "On the problem of scattering in a nonuniform waveguide," Computational Mathematics and Mathematical Physics, vol. 40, no. 4, pp. 577–581, 2000.
- [20] A. L. Delitsyn, "A Diffraction Problem in a Waveguide," *Differential Equations*, vol. 41, no. 3, pp. 393–400, 2005. DOI: 10.1007/s10625-005-0171-9.
- [21] Y. G. Smirnov, "Completeness of the system of eigen- and associated waves of a partially filled waveguide with an irregular boundary," *Soviet Mathematics. Doklady*, vol. 297, no. 4, pp. 829–832, 1987.
- [22] Y. G. Smirnov, "The method of operator pencils in boundary value problems of conjugation for a system of elliptic equations," *Differential Equations*, vol. 27, no. 1, pp. 112–118, 1991.
- [23] A. N. Bogolyubov, A. L. Delitsyn, and A. G. Sveshnikov, "On the completeness of the set of eigen- and associated functions of a waveguide," *Computational Mathematics and Mathematical Physics*, vol. 38, no. 11, pp. 1815–1823, 1999.
- [24] A. N. Bogolyubov, A. L. Delitsyn, M. D. Malykh, and A. G. Sveshnikov,
   "The basis property of root vectors for the radio waveguide," *Moscow* University Physics Bulletin, vol. 55, no. 6, pp. 22–26, 2000.
- [25] A. N. Bogolyubov, A. L. Delitsyn, and M. D. Malykh, "On the root vectors of a cylindrical waveguide," *Computational Mathematics and Mathematical Physics*, vol. 41, no. 1, pp. 121–124, 2001.
- [26] K. S. Chiang, "Review of numerical and approximate methods for the modal analysis of general optical dielectric waveguides," *Optical* and Quantum Electronics, vol. 26, Sll3–S134, 1994. DOI: 10.1007/ BF00384667.
- [27] A. L. Delitsyn and S. I. Kruglov, "Mixed finite elements for cylindrial waveguides real and complex mode analysis," *Moscow University Physics Bulletin*, no. 6, pp. 53–58, 2011. DOI: 10.3103/S0027134911060063.
- [28] C. Müller, Grundprobleme der mathematischen Theorie elektromagnetischer Schwingungen, German. Berlin, Heidelberg: Springer, 1957.
- [29] J. Jin, *The Finite Element Method in Electromagnetics*, 2nd ed. New York: John Wiley & Sons Inc., 2002.
- [30] M. D. Malykh, N. E. Nikolaev, L. A. Sevastianov, and A. A. Tiutiunnik, "On the representation of electromagnetic fields in closed waveguides using four scalar potentials," *Journal of Electromagnetic Waves and Applications*, vol. 32, no. 7, pp. 886–898, 2018. DOI: 10.1080/09205071. 2017.1409137.

- [31] M. D. Malykh and L. A. Sevast'yanov, "On the Representation of Electromagnetic Fields in Discontinuously Filled Closed Waveguides by Means of Continuous Potentials," *Computational Mathematics and Mathematical Physics*, vol. 59, no. 2, pp. 330–342, 2019. DOI: 10.1134/ S0965542519020118.
- [32] M. D. Malykh, L. A. Sevastianov, and A. A. Tiutiunnik, "Calculation of normal modes of the closed waveguides in general vector case," *Proceedings of SPIE – The International Society for Optical Engineering*, vol. 10717, 107170Z, 2018. DOI: 10.1117/12.2315158.
- [33] A. A. Tyutyunnik, "On the Calculation of Electromagnetic Fields in Closed Waveguides with Inhomogeneous Filling," *RUDN Journal of Mathematics, Information Sciences and Physics*, vol. 26, no. 2, pp. 129– 139, 2018, in Russian. DOI: 10.22363/2312-9735-2018-26-2-129-139.
- [34] G. Hellwig, *Partial Differential Equations. An Introduction*. Leipzig: Teubner, 1960.

#### For citation:

M. D. Malykh, D. V. Divakov, A. A. Egorov, Y. Y. Kuziv, Calculation of the normal modes of closed waveguides, Discrete and Continuous Models and Applied Computational Science 28 (1) (2020) 62–76. DOI: 10.22363/2658-4670-2020-28-1-62-76.

#### Information about the authors:

Malykh Doctor Physical and Mikhail D. \_\_\_\_ of Mathemat-Sciences, ical Assistant Professor of Department Applied of Probability Informatics of Peoples' Friendship Univerand (RUDN University) (e-mail: sitv of Russia malvkh-md@rudn.ru. phone: +7(495)9550783, ORCID: https://orcid.org/0000-0001-6541-6603, ResearcherID: P-8123-2016, Scopus Author ID: 6602318510)

V. Divakov \_\_\_\_ Candidate of Physical Dmitriy and Mathematical Sciences. Assistant of Department of Applied Peoples' Probability and Informatics of Friendship University (RUDN University) (e-mail: divakov-dv@rudn.ru, of Russia phone: +7(495)9550783, ORCID: https://orcid.org/0000-0001-5944-6187, ResearcherID: N-3949-2013, Scopus Author ID: 55091105300)

Alexandre A. Egorov — Doctor of Physical and Mathematical Sciences, Chief Researcher of Department of Oscillations of A. M. Prokhorov General Physics Institute (e-mail: yegorov@kapella.gpi.ru, phone: +7(499)1350210, ORCID: https://orcid.org/0000-0002-1999-3810, ResearcherID: F-4681-2012, Scopus Author ID: 7202362326)

Yaroslav Yu. Kuziv — PhD student of Department of Applied Probability and Informatics of Peoples' Friendship University of Russia (RUDN University) (e-mail: yaroslav.kuziw@yandex.ru, ORCID: https://orcid.org/0000-0002-9157-5699)

УДК 519.6 РАСЅ 07.05.Тр DOI: 10.22363/2658-4670-2020-28-1-62-76

#### Вычисление нормальных мод закрытых волноводов

М. Д. Малых<sup>1</sup>, Д. В. Диваков<sup>1</sup>, А. А. Егоров<sup>2</sup>, Я. Ю. Кузив<sup>1</sup>

 Кафедра прикладной информатики и теории вероятностей Российский университет дружбы народов ул. Миклухо-Маклая, д. 6, Москва, 117198, Россия
 <sup>2</sup> Институт общей физики имени А.М. Прохорова РАН ул. Вавилова, д. 38, Москва, 119991, Россия

Целью работы является разработка и создание численных методов решения некоторых задач теории волноводов, а также их реализация в виде комплексов программ, ориентированных на широкий круг практических проблем от классических вопросов передачи СВЧ излучения до проектирования оптических волноводов и датчиков. При этом мы стремимся к простоте реализации разрабатываемых методов в системах компьютерной алгебры (Maple, Sage) или в программном обеспечении, ориентированном на метод конечных элементов (FreeFem++). В работе использовано представление электромагнитных полей в волноводе при помощи четырёх потенциалов. Эти потенциалы не уменьшают число искомых функций, но даже в том случае, когда диэлектрическая и магнитная проницаемости описываются разрывными функциями, они оказываются достаточно гладкими функциями. Сделана простейшая проверка работоспособности программ путём вычисления нормальных мод полого волновода. Показано, что относительная ошибка в вычислении первых 10 нормальных мод не превышает 4%. Эти результаты свидетельствуют о работоспособности предложенного в настоящей статье метода.

Ключевые слова: интегральная оптика, закрытый волновод, компьютерное моделирование, метод конечных элементов, метод четырёх потенциалов